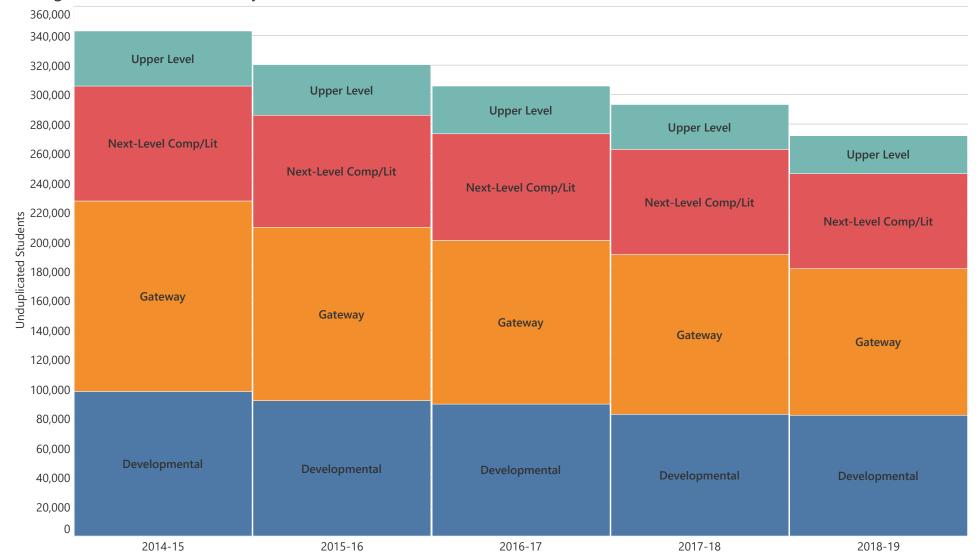
# Trends in Math and English Progression: Fall 2014 – Spring 2019

Presentation for the Guided Pathways
Alignment and Completion of Math and English Working Group
Manchester Community College, September 19, 2016

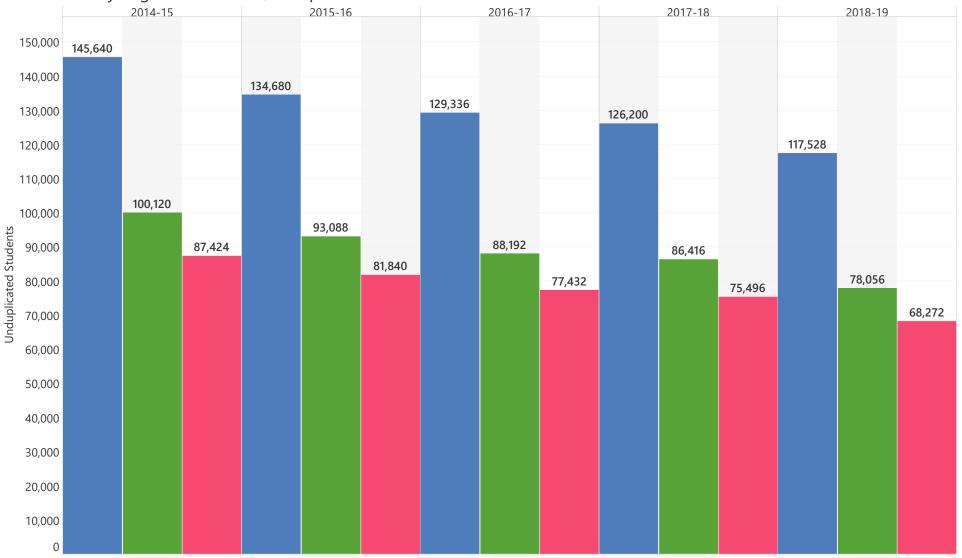
JD Mathewson, PhD

Senior Research Associate
Office of Research and System Effectiveness
Connecticut State Colleges & Universities System Office

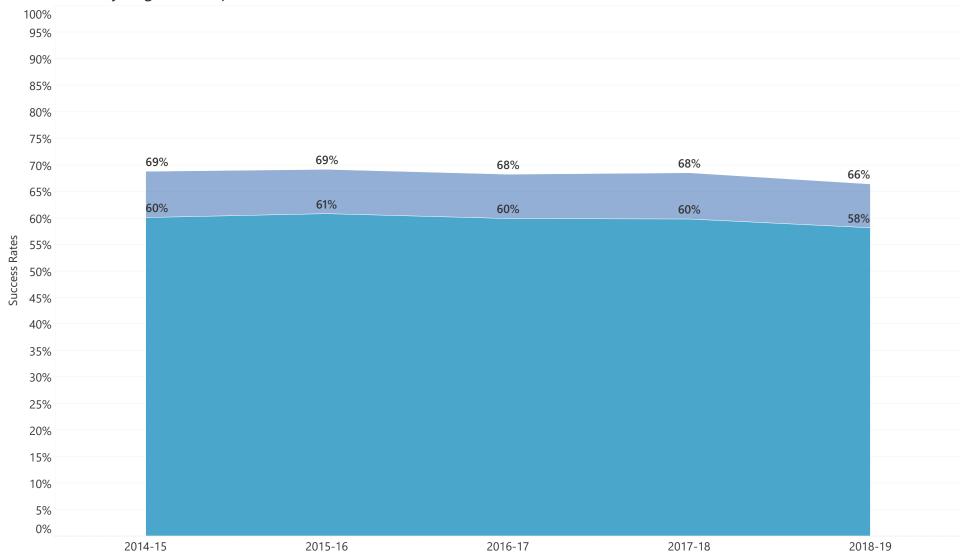
## All English Course Enrollment by Course Level



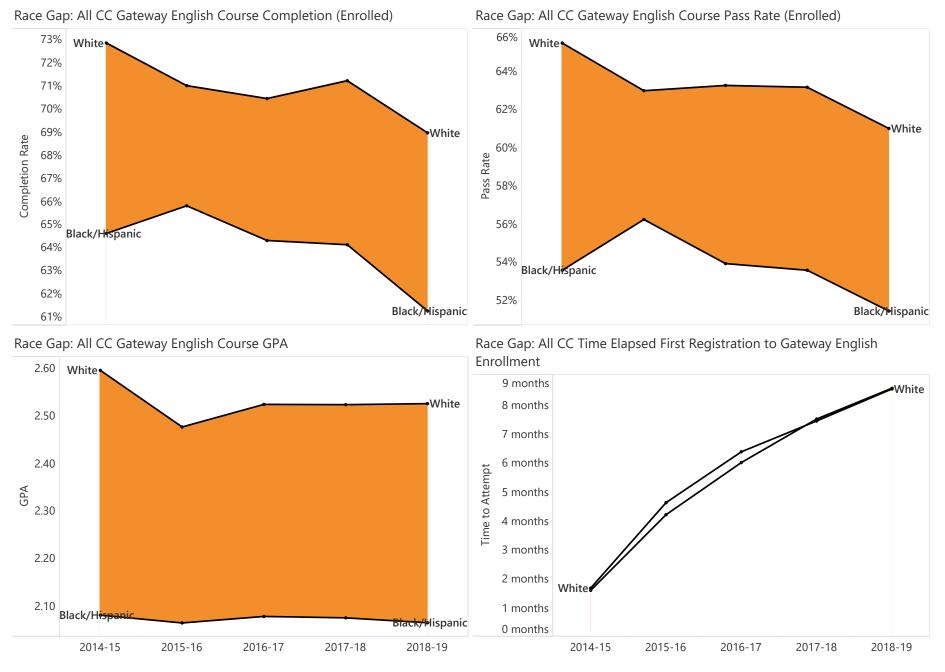
All CC Gateway English Enrollment, Completions and Passes



# All CC Gateway English Completion and Pass Rates (Enrolled)

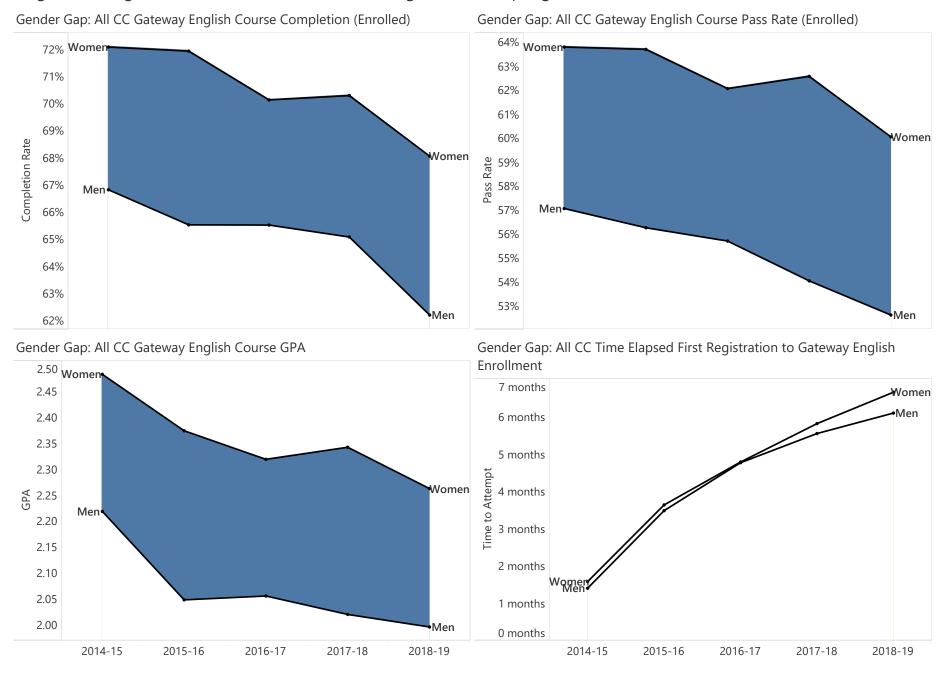


Race Gap Degree-seeking, New or Transfer-In Students Starting Fall 2014 - Spring 2019

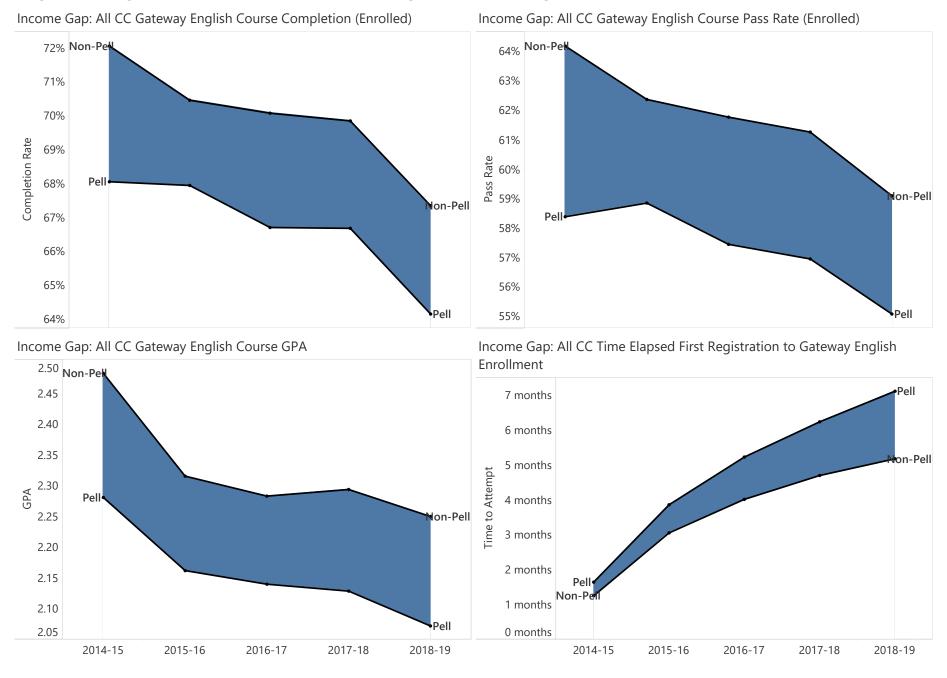


Gender Gap

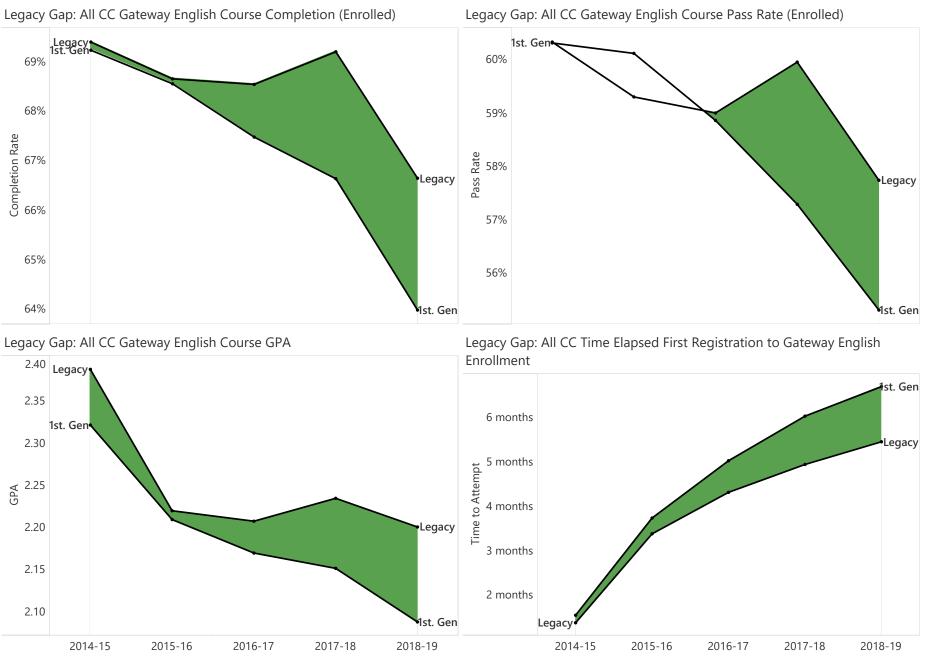
Degree-seeking, New or Transfer-In Students Starting Fall 2014 - Spring 2019



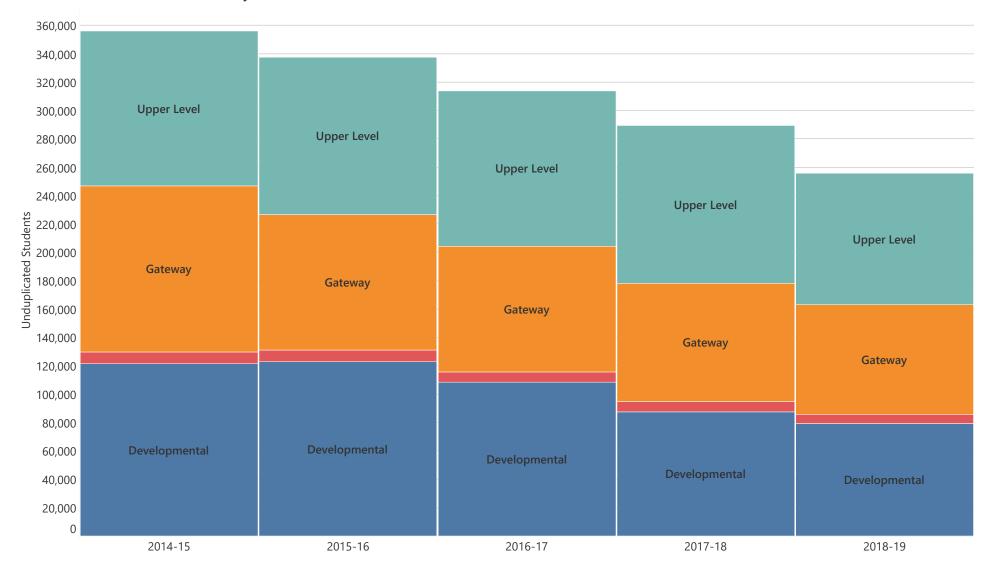
Income Gap
Degree-seeking, New or Transfer-In Students Starting Fall 2014 - Spring 2019



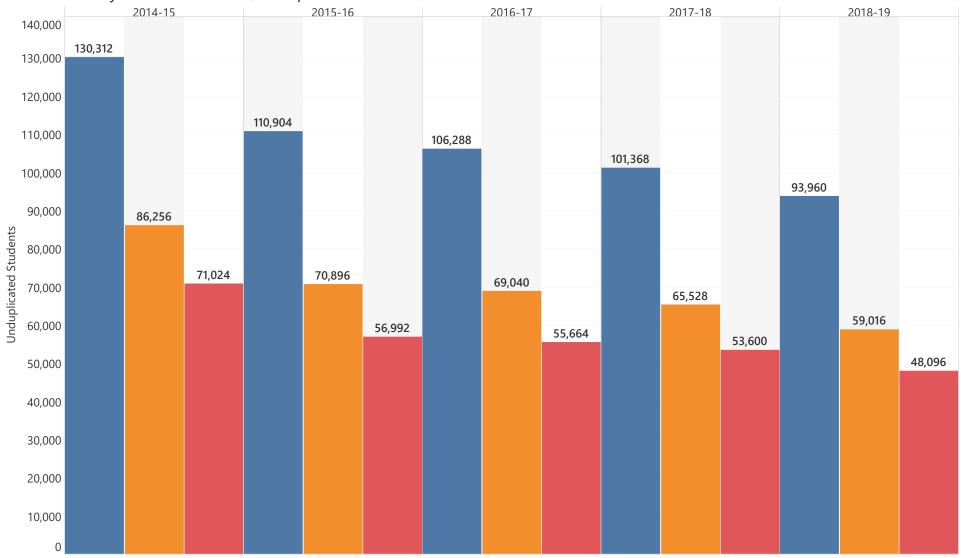
Legacy Gap Degree-seeking, New or Transfer-In Students Starting Fall 2014 - Spring 2019



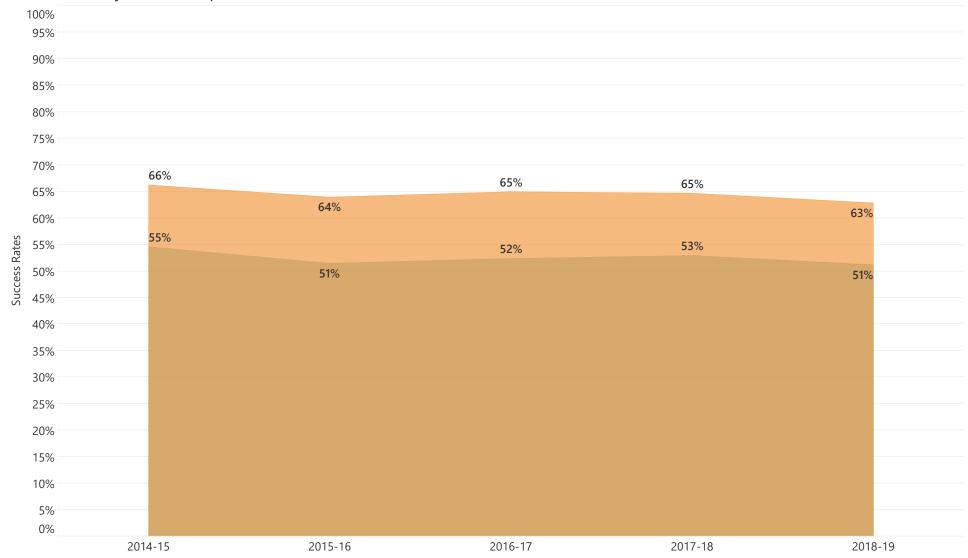
## All Math Course Enrollment by Level



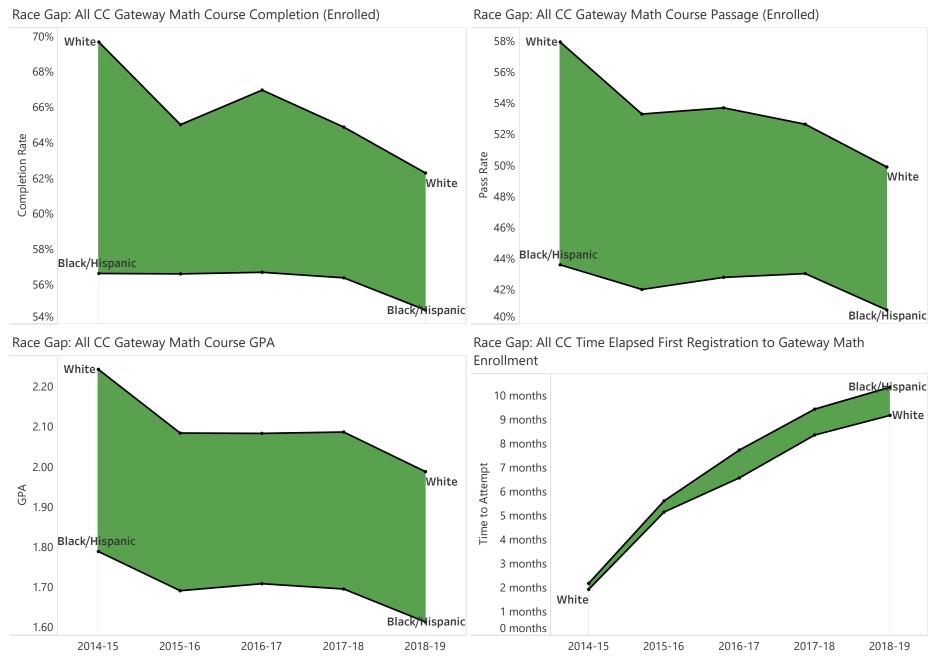
# All CC Gateway Math Enrollment, Completions and Passes



# All CC Gateway Math Completion and Pass Rates (Enrolled)

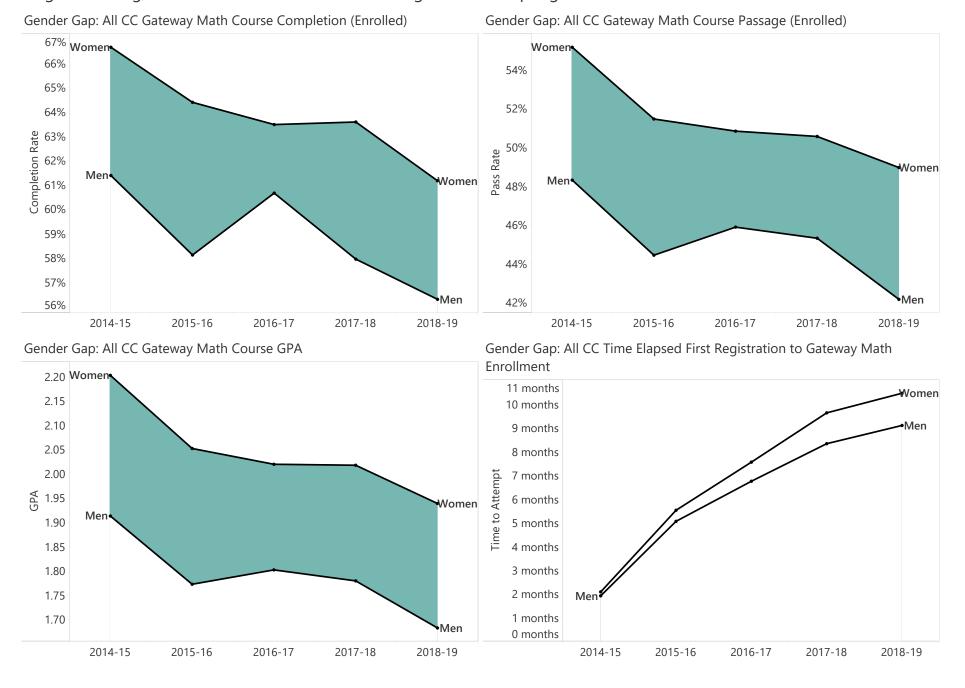


Race Gap
Degree-seeking, New or Transfer-In Students Starting Fall 2014 - Spring 2019

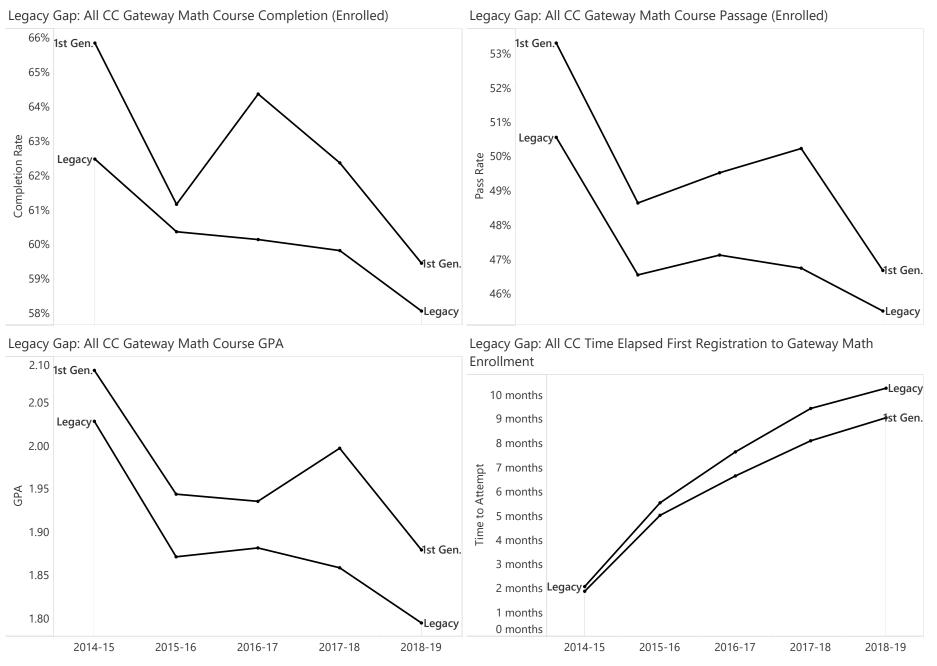


Gender Gap

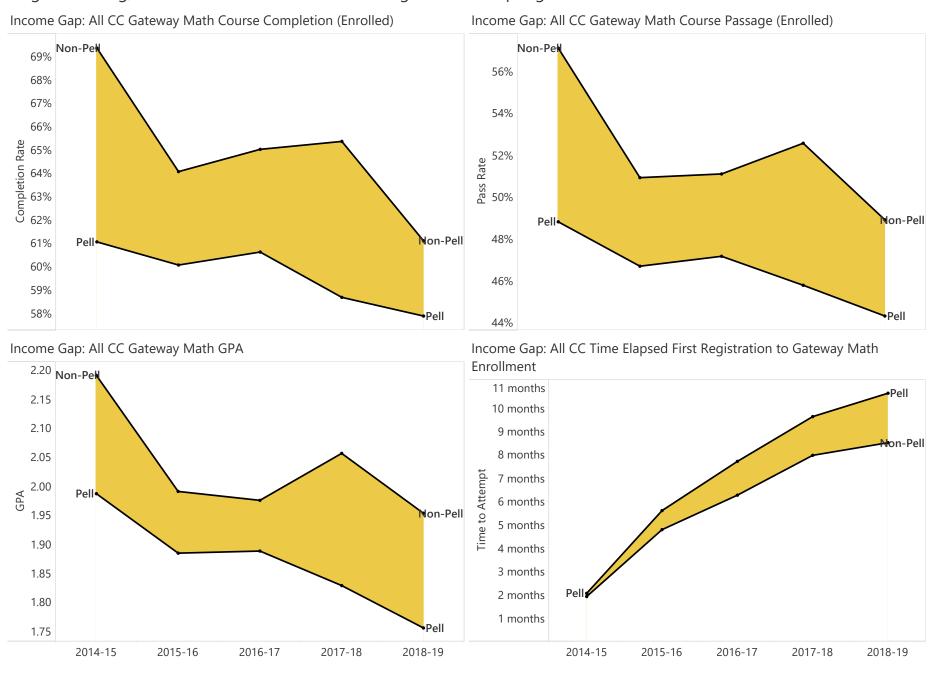
Degree-seeking, New or Transfer-In Students Starting Fall 2014 - Spring 2019



Legacy Gap Degree-seeking, New or Transfer-In Students Starting Fall 2014 - Spring 2019



Income Gap
Degree-seeking, New or Transfer-In Students Starting Fall 2014 - Spring 2019



First English Placement	Highest English Attempted	Highest English Passed
Next-Level Composition and Literature: 4%	Post-Gateway 100- 200-Level: 7%	Post-Gateway 100- 200-Level: 6%
Gateway English: 27%	Next-Level Composition and Literature: 20%	Next-Level Composition and Literature: 15%
		Gateway English: 16%
Corequisite Developmental: 8%	Gatoway English: 25%	Prerequisite Developmental: 6%
Prerequisite Developmental: 22%	Gateway English: 25%	Prefequisite Developmental. 0%
	Prerequisite Developmental: 10%	
No English: 37%	No Further English: 37%	No Math Passed: 57%

First English Placement	Highest English Attempted	Highest English Passed
	Post-Gateway 100- 200-Level: 6%	Post-Gateway 100- 200-Level: 4%
	Next-Level Composition and Literature: 17%	Next-Level Composition and Literature: 13%
		Gateway English: 20%
	Gateway English: 31%	
Prerequisite Developmental: 22%		Prerequisite Developmental: 29%
	Prerequisite Developmental: 46%	No Math Passed: 34%

First English Placement	Highest English Attempted	Highest English Passed
	Post-Gateway 100- 200-Level: 10%	Post-Gateway 100- 200-Level: 7%
Gateway English: 27%	Next-Level Composition and Literature: 36%	Next-Level Composition and Literature: 27%
Corequisite Developmental: 8%		
		Gateway English: 35%
	Gateway English: 54%	No Math Passed: 31%

First English Placement	Highest English Attempted	Highest English Passed
Next-Level Composition and Literature: 4%	Post-Gateway 100- 200-Level: 13%	Post-Gateway 100- 200-Level: 10%
Gateway English: 27%	Next-Level Composition and Literature: 34%	Next-Level Composition and Literature: 27%
		Gateway English: 34%
	Gateway English: 53%	
		No Math Passed: 29%

First Math Placement	Highest Math Attempted	Highest Math Passed
Post-Gateway 100- 200-Level: 9%	Post-Gateway 100- 200-Level: 19%	Post-Gateway 100- 200- Level: 13%
Gateway: 15%		Gateway Math: 13%
Corequisite Developmental: 6%	Gateway Math: 23%	Prerequisite Developmental: 8%
	Catenay madii 25%	
Prerequisite Developmental: 26%	Prerequisite Developmental: 14%	
No Math: 43%	No Further Math: 43%	No Math Passed: 65%

First Math Placement	Highest Math Attempted	Highest Math Passed
	Post-Gateway 100- 200-Level: 11%	Post-Gateway 100- 200- Level: 7%
		Gateway Math: 17%
	Gateway Math: 33%	
Prerequisite Developmental: 26%		Prerequisite Developmental: 32%
	Prerequisite Developmental: 54%	No Math Passed: 42%

First Math Placement	Highest Math Attempted	Highest Math Passed
	Post-Gateway 100- 200-Level: 30%	Post-Gateway 100- 200- Level: 18%
Corequisite Developmental: 6%		
		Gateway Math: 40%
	Gateway Math: 70%	No Math Passed: 42%

First Math Placement	Highest Math Attempted	Highest Math Passed
	Post-Gateway 100- 200-Level: 14%	Post-Gateway 100- 200- Level: 9%
		Gateway Math: 9%
		Beginner Stats or Alternative Gateway: 45%
	Beginner Stats or Alternative Gateway: 66%	
		No Math Passed: 37%
	Gateway Math: 20%	No Madri assed, 51%

First Math Placement	Highest Math Attempted	Highest Math Passed
Post-Gateway 100- 200-Level: 9%  Gateway: 15%	Post-Gateway 100- 200-Level: 35%	Post-Gateway 100- 200- Level: 24%
Corequisite Developmental: 6%		
		Gateway Math: 42%
	Gateway Math: 65%	No Math Passed: 34%